

# PYN Elite Monthly Review - December 2018

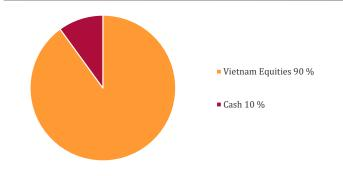
Fund Information	
Fund Focus	Asia ex Japan
Market Focus	Vietnam
ISIN	FI0008803812
Bloomberg	ELITE FH
Subscription / Redemption fee	0%*
Management fee	1%
Performance-based fee, HWM	12%
Current HWM (31 January 2018)	325.362 EUR

<sup>\*</sup>Subscription fee is 5 % for amounts of 3 million EUR or more

Fund Performance per 31.12.2018				
Net Asset Value (NAV) per Unit	285.008 EUR			
Assets under Management	383 mil. EUR			
Change Month-on-Month	1.0%			
Change Year-to-date	-9.9%			
Change since Inception (Feb 1999)	2 750.1%			
<b>Annualized Return since Inception</b>	18.3%			
<b>Next Subscription Date</b>	31.01.2019			

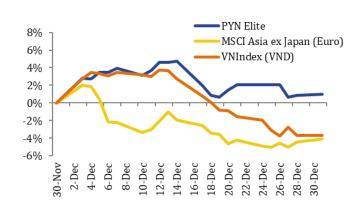
info@pyn.fi

#### Allocation of PYN Elite



#### **Fund Return vs Index**

**Contact Email** 



#### Comments

Vietnam's economy ended 2018 on a positive slew of superlatives. 2018 GDP growth reached 7.08%, the highest in 11 years and exceeding the government's target. PMI in Dec as well as the average PMI of 2018 was 53.8, the highest since 2011 and among the highest in Asean. Inflation was well controlled with average 2018 CPI up 3.5% YoY. Driven by robust exports, the trade balance swelled three times to US\$ 7.2 bn at end-2018. Private business is booming with over 131,000 new companies registered in 2018. Tourists continued to flood into the country with foreign visitor numbers up 20% YoY to 15.5 mln.

However, the rosy macroeconomic situation was not reflected in the Vietnam stock market, which endured a volatile year due to overheating of large-cap index stocks in first quarter and later the year concerns over trade wars and negative sentiment in overall world equity markets. On 28 December 2018, VNIndex closed the year at 892.54, -3.7% MoM and -9.3% for the year. PYN Elite fund outperformed in December +1% and kept pace with the market -9.9% for the year. The numbers must be placed in perspective. Vietnam looks resilient versus the MSCI Frontier Emerging Markets Index, which declined 17% in 2018.

PYN's core portfolio remains undervalued. Our estimated core P/E in 2019 is 7.8 and 6.9 for 2020. For our core companies, we forecast profit growth of 25% a year from 2018-2020, stronger than consensus forecasts of 15% profit growth for Vietnam in 2019.

MWG, our top holding, accomplished its 2018 net profit target by end-November 2018. Its 2019 revenue and net profit is targeted to reach VND 108,468 bn (+26% YoY) and VND 3,571 bn (+37% YoY). MWG shares are now looking attractive with 2018 P/E at 12.5 and 2019 P/E at 10. We continue to hold the stock because its valuation is so modest, yet its future growth prospects are so clear.

The government is targeting 2019 GDP growth of 6.8%, ensuring a balance between growth and inflation. Strong Q4 corporate results are expected to be announced soon, and there could be attempts to bottom fish attractively priced stocks. Another positive catalyst could be speculation over new securities laws improving foreign ownership of Vietnamese public companies.

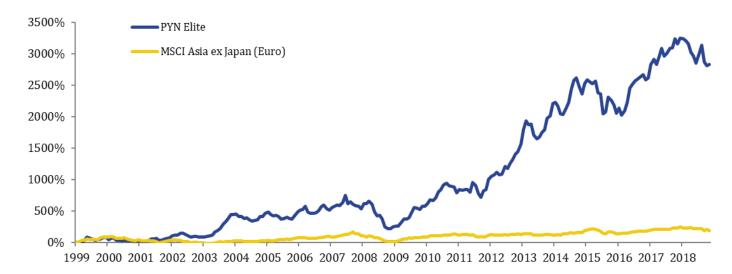
## **Top Holdings**

1.	Mobile World	16.3 %	7. PAN	4.0 %
2.	TP Bank	8.4 %	8. Nam Long	3.6 %
3.	HD Bank	6.7 %	9. VN Direct	3.5 %
4.	CII	6.1 %	10. CEO	2.8 %
5.	Hoa Binh	5.1 %	11. Fecon	2.6 %
6.	Khang Dien	5.0 %	12. Sacom Bank	2.1 %

## **Monthly Returns**

	Jan	Feb	Mar	Apr	May	Jun	Jul	Aug	Sep	Oct	Nov	Dec	Year
2018	2.8%	-0.4%	-0.8%	-1.5%	-4.2%	-2.1%	-3.7%	5.4%	4.2%	-8.1%	-2.2%	1.0%	-9.9%
2017	0.9%	8.0%	3.0%	-2.8%	4.1%	4.5%	-4.0%	1.6%	2.5%	0.5%	4.2%	-2.3%	21.2%
2016	-5.4%	3.5%	-5.0%	3.5%	5.9%	9.7%	2.6%	1.7%	1.3%	1.3%	1.4%	-3.0%	17.8%
2015	6.8%	2.3%	-1.3%	-1.1%	1.7%	-6.9%	-0.7%	-13.0%	1.3%	10.9%	-1.8%	-3.4%	-7.2%
2014	9.2%	0.7%	-2.4%	-5.5%	-0.5%	4.9%	3.8%	9.1%	5.7%	1.5%	-5.7%	-4.1%	16.2%
2013	7.8%	13.9%	7.4%	-3.0%	0.3%	-8.8%	-3.2%	1.9%	3.6%	2.3%	10.1%	1.8%	36.9%
2012	17.0%	4.5%	1.6%	3.7%	-2.9%	1.0%	9.6%	-2.4%	7.0%	4.0%	6.1%	2.8%	64.0%
2011	-9.6%	6.2%	-1.9%	1.4%	0.1%	-4,4%	17.1%	-4.9%	-12.6%	-6.8%	12.7%	2.5%	-4.3%
2010	1.2%	5.9%	8.5%	-1.7%	6.1%	10.3%	4.7%	8.0%	2.5%	-3.9%	-0.2%	-1.2%	46.7%

## **Cumulative Return since Inception vs Index**



## **Contact**

PYN Fund Management Ltd	(09) 270 70400	info@pyn.fi
Fund Manager	Petri Deryng	petri.deryng@pyn.fi
Analyst	Maggie Yi	maggie.yi@pynasiaresearch.com
Analyst	Mai Le	mai.le@pynasiaresearch.com
Analyst	Ly Tran	ly.tran@pynasiaresearch.com
Marketing / Customer Service	Päivi Kumpulainen	paivi.kumpulainen@pyn.fi

#### Disclaimer

The investment fund presented is an alternative investment fund according to the Finnish Alternative Investment Fund Managers Act (162/2014 as amended) which do not qualify as foreign mutual funds or corresponding foreign undertakings engaged in collective investments (UCITS) as provided in directive 85/611/EEC, as amended. Fund is managed by PYN Fund Management Ltd, located at Mannerheiminaukio 1 E, 00100 Helsinki, Finland.

Potential investors should be aware of that the units of this fund have not been registered and will not be registered in accordance with any securities legislation in the United States, Canada, Japan, Australia, New Zealand, or anywhere outside of Finland. PYN Fund Management Ltd has not taken any measures to ensure that purchase of units in this fund may take place according to the applicable law in any other country than Finland. Accordingly, the fund is only marketed in Finland to Finnish investors should remember that distribution of information concerning this fund and/or investing in this fund may be restricted by law in certain jurisdictions. It is the investors' responsibility to observe and comply with such restrictions. Potential investors must use their own judgment and consult their own advisors when forming an opinion about this fund or any related legal or financial matters.

Any and all information presented shall be qualified by the information in the respective fund prospectus which is available at PYN Fund Management Ltd's website (www.pyn.fi). PYN Fund Management Ltd does not guarantee the correctness or accuracy of any information presented, except for information contained in documents required to be presented by the Finnish law, such as individual prospectuses. Information provided on PYN Fund Management Ltd's website and other documents has originally been prepared in the Finnish language and has been translated into English. In the event of any discrepancy between the two versions, the Finnish version shall prevail. The information presented is strictly for private use by its holder and may not be passed on to third parties.

No information presented may be regarded as investment advice, solicitation or recommendation to acquire units in the Fund or offer of any kind. The Fund or PYN Fund Management Ltd. accepts no liability for any financial loss or any direct or indirect damage which may result from an investment or other decision based on the attached material.

Please note that this fund is not covered by Investors' Compensation Fund or Deposit Guarantee Fund. Any dispute, controversy or claim arising out of or in connection with information regarding this fund shall be settled in accordance with Finnish law exclusively by Finnish courts. See also <a href="https://www.pyn.fi/en/disclaimer">www.pyn.fi/en/disclaimer</a>.