

PYN Elite Monthly Review - September 2018

Fund Information

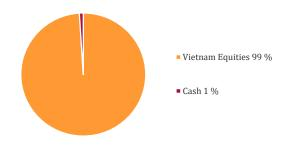
Fund Focus	Asia ex Japan
Market Focus	Vietnam
ISIN	FI0008803812
Bloomberg	ELITE FH
Subscription / Redemption fee	0%*
Management fee	1%
Performance-based fee, HWM	12%
Current HWM (31 January 2018)	325.362 EUR

^{*}Subscription fee is 5 % for amounts of 3 million EUR or more

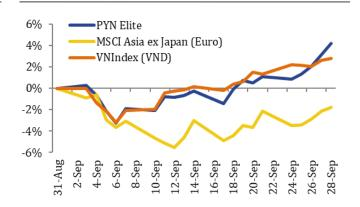
Fund Performance per 28.09.2018

Net Asset Value (NAV) per Unit	314.230 EUR
Assets under Management	440 mil. EUR
Change Month-on-Month	4.2%
Change Year-to-date	-0.7%
Change since Inception (Feb 1999)	3 042.3%
Annualized Return since Inception	19.2%
Next Subscription Date	31.10.2018
Contact Email	info@pyn.fi

Allocation of PYN Elite



Fund Return vs Index



Comments

In September, PYN Elite Fund advanced 4.2%, outperforming VNIndex which was up 2.8%. The fund was supported by MWG and our midcap stocks. It seems investors are increasing interested in small and midcap stocks where valuations are the most attractive. PYN Elite Fund is well positioned with small and midcap stocks accounting for 57% of our portfolio.

MWG, our top holding, rose 6% in September with its strong 8M2018 results. Total 8M revenue increased 39% YoY to VND 58,667 bn and NPAT rose 36% YoY to 1,969 bn. Out of 405 Bach Hoa Xanh grocery stores (BHX), 120 or 30% of total stores are already profitable or breaking even. This proportion is higher than the end-June ratio of 20%. At end-2018, MWG is on track to increase total BHX stores to 500, and to reach store EBITDA break-even.

Despite trade war tensions, Vietnam macro fundamentals remain solid. Vietnam's 9M2018 estimated GDP was 6.98%, on strong domestic demand, increasing exports and FDI. This is the strongest performance since 2011, putting Vietnam on track for 7% growth in 2018. The government is focusing on keeping inflation under control while maintaining economic growth. Meanwhile, exports rose 15.4% to US\$ 179 bn and the trade surplus widened YTD to US\$ 5.4 bn. The latest PMI figure for September was a more subdued 51.5, which nevertheless indicates business expansion.

The market is understandably worried about a trade war between China and the US. This is because of the impact of Yuan depreciation on Vietnam's economy, and because Vietnam's high export-to-GDP ratio makes the country vulnerable to a slowdown in global trade. On the bright side, we are witnessing additional demand coming into Vietnam and big companies setting up manufacturing facilities in the country. Vietnam has a competitive edge: the labour force is skilled, and it has trade agreements with many nations.

Ultimately, the trade war is beyond Vietnam's control even while its domestic economy continues to hum along. The resilience of Vietnam's economy can be seen in how its currency has held up relatively well against the USD, depreciating just 2.7% in the last 9 months.

Our team has been busy in the last two weeks visiting companies in Vietnam. At the same time, the World Economic Forum on ASEAN 2018 held in Hanoi attracted many world leaders to discuss business opportunities in ASEAN. We continue to be positive about Vietnam's prospects in the next few years.

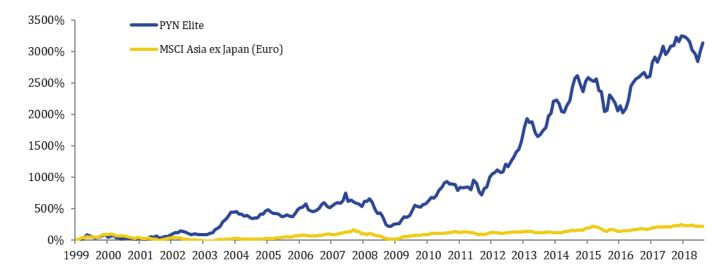
Top Holdings

1.	Mobile World	15.3 %	7. VCG	5.3 %
2.	TP Bank	7.4 %	8. PAN	4.6 %
3.	Hoa Binh	6.9 %	9. VN Direct	4.2 %
4.	HD Bank	6.7 %	10. Nam Long	3.9 %
5.	Khang Dien	6.0 %	11. CEO	2.6 %
6.	CII	5.3 %	12. FCN	2.3 %

Monthly Returns

	Jan	Feb	Mar	Apr	May	Jun	Jul	Aug	Sep	Oct	Nov	Dec	Year
2018	2.8%	-0.4%	-0.8%	-1.5%	-4.2%	-2.1%	-3.7%	5.4%	4.2%				-0.7%
2017	0.9%	8.0%	3.0%	-2.8%	4.1%	4.5%	-4.0%	1.6%	2.5%	0.5%	4.2%	-2.3%	21.2%
2016	-5.4%	3.5%	-5.0%	3.5%	5.9%	9.7%	2.6%	1.7%	1.3%	1.3%	1.4%	-3.0%	17.8%
2015	6.8%	2.3%	-1.3%	-1.1%	1.7%	-6.9%	-0.7%	-13.0%	1.3%	10.9%	-1.8%	-3.4%	-7.2%
2014	9.2%	0.7%	-2.4%	-5.5%	-0.5%	4.9%	3.8%	9.1%	5.7%	1.5%	-5.7%	-4.1%	16.2%
2013	7.8%	13.9%	7.4%	-3.0%	0.3%	-8.8%	-3.2%	1.9%	3.6%	2.3%	10.1%	1.8%	36.9%
2012	17.0%	4.5%	1.6%	3.7%	-2.9%	1.0%	9.6%	-2.4%	7.0%	4.0%	6.1%	2.8%	64.0%
2011	-9.6%	6.2%	-1.9%	1.4%	0.1%	-4,4%	17.1%	-4.9%	-12.6%	-6.8%	12.7%	2.5%	-4.3%
2010	1.2%	5.9%	8.5%	-1.7%	6.1%	10.3%	4.7%	8.0%	2.5%	-3.9%	-0.2%	-1.2%	46.7%

Cumulative Return since Inception vs Index



Contact

PYN Fund Management Ltd	(09) 270 70400	info@pyn.fi
Fund Manager	Petri Deryng	petri.deryng@pyn.fi
Analyst	Maggie Yi	maggie.yi@pynasiaresearch.com
Analyst	Mai Le	mai.le@pynasiaresearch.com
Analyst	Ly Tran	ly.tran@pynasiaresearch.com
Marketing / Customer Service	Päivi Kumpulainen	paivi.kumpulainen@pyn.fi

Disclaimer

The investment fund presented is an alternative investment fund according to the Finnish Alternative Investment Fund Managers Act (162/2014 as amended) which do not qualify as foreign mutual funds or corresponding foreign undertakings engaged in collective investments (UCITS) as provided in directive 85/611/EEC, as amended. Fund is managed by PYN Fund Management Ltd, located at Mannerheiminaukio 1 E, 00100 Helsinki, Finland.

Potential investors should be aware of that the units of this fund have not been registered and will not be registered in accordance with any securities legislation in the United States, Canada, Japan, Australia, New Zealand, or anywhere outside of Finland. PYN Fund Management Ltd has not taken any measures to ensure that purchase of units in this fund may take place according to the applicable law in any other country than Finland. Accordingly, the fund is only marketed in Finland to Finnish investors: Investors should remember that distribution of information concerning this fund anylor investing in this fund may be restricted by law in certain jurisdictions. It is the investors' responsibility to observe and comply with such restrictions. Potential investors must use their own judgment and consult their own advisors when forming an opinion about this fund or any related legal or financial matters.

Any and all information presented shall be qualified by the information in the respective fund prospectus which is available at PYN Fund Management Ltd's website (www.pyn.fi). PYN Fund Management Ltd does not guarantee the correctness or accuracy of any information presented, except for information contained in documents required to be presented by the Finnish law, such as individual prospectuses. Information provided on PYN Fund Management Ltd's website and other documents has originally been prepared in the Finnish language and has been translated into English. In the event of any discrepancy between the two versions, the Finnish version shall prevail. The information presented is strictly for private use by its holder and may not be passed on to third parties.

No information presented may be regarded as investment advice, solicitation or recommendation to acquire units in the Fund or offer of any kind. The Fund or PYN Fund Management Ltd. accepts no liability for any financial loss or any direct or indirect damage which may result from an investment or other decision based on the attached material.

Please note that this fund is not covered by Investors' Compensation Fund or Deposit Guarantee Fund. Any dispute, controversy or claim arising out of or in connection with information regarding this fund shall be settled in accordance with Finnish law exclusively by Finnish courts. See also www.pyn.fi/en/disclaimer.