

PYN Elite Monthly Review - January 2018

Fund Information

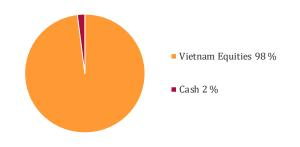
Fund Focus	Asia ex Japan
Market Focus	Vietnam
ISIN	FI0008803812
Bloomberg	ELITE FH
Subscription / Redemption fee	0%*
Management fee	1%
Performance-based fee, HWM	12%
Current HWM (31 January 2018)	325.362 EUR

^{*}Subscription fee is 5 % for amounts of 3 million EUR or more

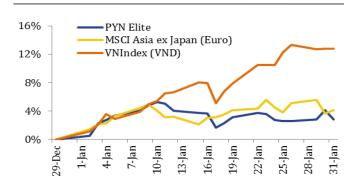
Fund Performance per 31.01.2018

Net Asset Value (NAV) per Unit	325.362 EUR
Assets under Management	445 mil. EUR
Change Month-on-Month	2.8%
Change Year-to-date	2.8%
Change since Inception (Feb 1999)	3 153.6%
Annualized Return since Inception	20.1%
Next Subscription Date	28.02.2018
Contact Email	info@pyn.fi

Allocation of PYN Elite



Fund Return vs Index



Comments

VN Index jumped 12.8% to close at 1,110 in January, following strong flows of foreign capital into Vietnamese market, but the funds only poured into big cap VN30 stocks, especially large banking and resource stocks. Vietnam is ranked 3rd among most performing markets in the world with average daily trading value of USD 419 mil, up 49% compared to last December. Market actions are currently very divided; while big caps gain, mid caps are paralysed despite good results reporting.

PYN Elite NAV gained only 2.8%, mainly because the EUR/VND exchange rate got strengthened 3.5% MoM, which has weakened our performance; and our top holding MWG took a breather regardless robust 4Q2017 result. While listed banks are rallying, our investment into non-listed TP Bank (7% in our portfolio) is valued at cost as it will list later this spring. In total, our portfolio consists of 39% big caps, 48% mid caps and 13% small caps. Small and mid caps have been overlooked by market in the past few months although many of them have had outstanding business performance. PYN Elite has historically underperformed its peer index in 5 consecutive months once before and this January marks a touch on the old record of its underperformance of 5 months in a row.

MWG posted impressive 2017 full year figures in which revenue reached USD 2.9 bn (+49% YoY) and net profit reached USD 97 mil (+40% YoY). Management preliminarily guided that top line would increase to USD 3.9 bn and bottom line would grow 18% YoY in 2018. Their position in mobile phone retail business is unrivalled with 48% market share; meanwhile the successful acquisition of Tran Anh Digital brings their CE market share up to 30%. After two years testing, MWG will accelerate the grocery channel and triple their number of stores in Ho Chi Minh City by end of this year before expanding to other provinces in 2019.

The coming launch of covered warrants at end of March will provide investors with the opportunities to access to full-foreign room stocks and control risk more effectively; thus, it is expected to boost market liquidity further. On macro side, the Nikkei PMI for Vietnam hit the 9-month high of 53.4 in January, indicating strong manufacturing expansion in output, new orders and employment. Domestic consumption continued to rise with retail sales rose 9.5% YoY, while the number of international tourists to Vietnam increased significantly 42% YoY to reach 1.4 mil.

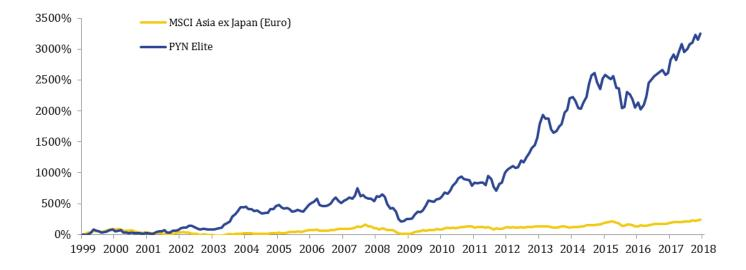
Top Holdings

1.	Mobile World	14.3 %	7. VN Direct	4.0 %
2.	CII	7.5 %	8. HD Bank	3.9 %
3.	Hoa Binh	7.5 %	9. PAN	3.9 %
4.	TP Bank	6.7 %	10. Nam Long	2.9 %
5.	Khang Dien	5.5 %	11. HUT	2.4 %
6.	VCG	4.3%	12. Fecon	2.4 %

Monthly Returns

	Jan	Feb	Mar	Apr	May	Jun	Jul	Aug	Sep	Oct	Nov	Dec	Year
2018	2.8%												2.8%
2017	0.9%	8.0%	3.0%	-2.8%	4.1%	4.5%	-4.0%	1.6%	2.5%	0.5%	4.2%	-2.3%	21.2%
2016	-5.4%	3.5%	-5.0%	3.5%	5.9%	9.7%	2.6%	1.7%	1.3%	1.3%	1.4%	-3.0%	17.8%
2015	6.8%	2.3%	-1.3%	-1.1%	1.7%	-6.9%	-0.7%	-13.0%	1.3%	10.9%	-1.8%	-3.4%	-7.2%
2014	9.2%	0.7%	-2.4%	-5.5%	-0.5%	4.9%	3.8%	9.1%	5.7%	1.5%	-5.7%	-4.1%	16.2%
2013	7.8%	13.9%	7.4%	-3.0%	0.3%	-8.8%	-3.2%	1.9%	3.6%	2.3%	10.1%	1.8%	36.9%
2012	17.0%	4.5%	1.6%	3.7%	-2.9%	1.0%	9.6%	-2.4%	7.0%	4.0%	6.1%	2.8%	64.0%
2011	-9.6%	6.2%	-1.9%	1.4%	0.1%	-4,4%	17.1%	-4.9%	-12.6%	-6.8%	12.7%	2.5%	-4.3%
2010	1.2%	5.9%	8.5%	-1.7%	6.1%	10.3%	4.7%	8.0%	2.5%	-3.9%	-0.2%	-1.2%	46.7%

Cumulative Return since Inception vs Index



Contact

PYN Fund Management Ltd	(09) 270 70400	info@pyn.fi
Fund Manager	Petri Deryng	petri.deryng@pyn.fi
Analyst	Maggie Yi	maggie.yi@pynasiaresearch.com
Analyst	Mai Le	mai.le@pynasiaresearch.com
Analyst	Ly Tran	ly.tran@pynasiaresearch.com
Marketing / Customer Service	Päivi Kumpulainen	paivi.kumpulainen@pyn.fi

Disclaimer

The investment fund presented is an alternative investment fund according to the Finnish Alternative Investment Fund Managers Act (162/2014 as amended) which do not qualify as foreign mutual funds or corresponding foreign undertakings engaged in collective investments (UCITS) as provided in directive 85/611/EEC, as amended. Fund is managed by PYN Fund Management Ltd, located at Mannerheiminaukio 1 E, 00100 Helsinki, Finland.

Potential investors should be aware of that the units of this fund have not been registered and will not be registered in accordance with any securities legislation in the United States, Canada, Japan, Australia, New Zealand, or anywhere outside of Finland. PYN Fund Management Ltd has not taken any measures to ensure that purchase of units in this fund may take place according to the applicable law in any other country than Finland. Accordingly, the fund is only marketed in Finland to Finnish investors Investors should remember that distribution of information concerning this fund any/or investing in this fund may be restricted by law in certain jurisdictions. It is the investors' responsibility to observe and comply with such restrictions. Potential investors must use their own judgment and consult their own advisors when forming an opinion about this fund or any related legal or financial matters.

Any and all information presented shall be qualified by the information in the respective fund prospectus which is available at PYN Fund Management Ltd's website (www.pyn.fi). PYN Fund Management Ltd does not guarantee the correctness or accuracy of any information presented, except for information contained in documents required to be presented by the Finnish law, such as individual prospectuses. Information provided on PYN Fund Management Ltd's website and other documents has originally been prepared in the Finnish language and has been translated into English. In the event of any discrepancy between the two versions, the Finnish version shall prevail. The information presented is strictly for private use by its holder and may not be passed on to third parties.

No information presented may be regarded as investment advice, solicitation or recommendation to acquire units in the Fund or offer of any kind. The terms and conditions of the purchase of the units in this fund shall be exclusively specified in the contract to be separately concluded in written between the investor and PYN Fund Management Ltd.

Please note that this fund is not covered by Investors' Compensation Fund or Deposit Guarantee Fund. Any dispute, controversy or claim arising out of or in connection with information regarding this fund shall be settled in accordance with Finnish law exclusively by Finnish courts. See also www.pyn.fi/en/disclaimer.